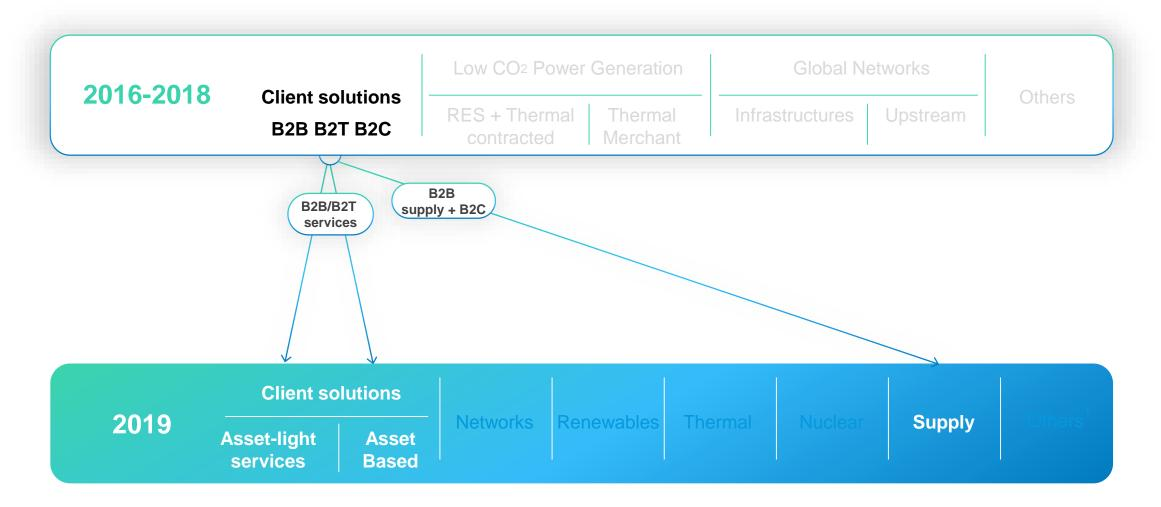
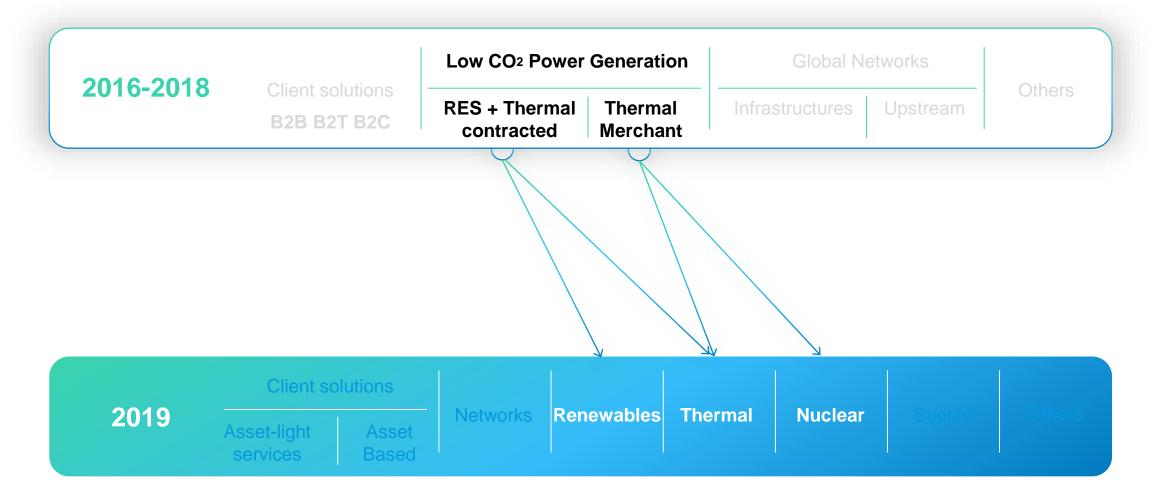
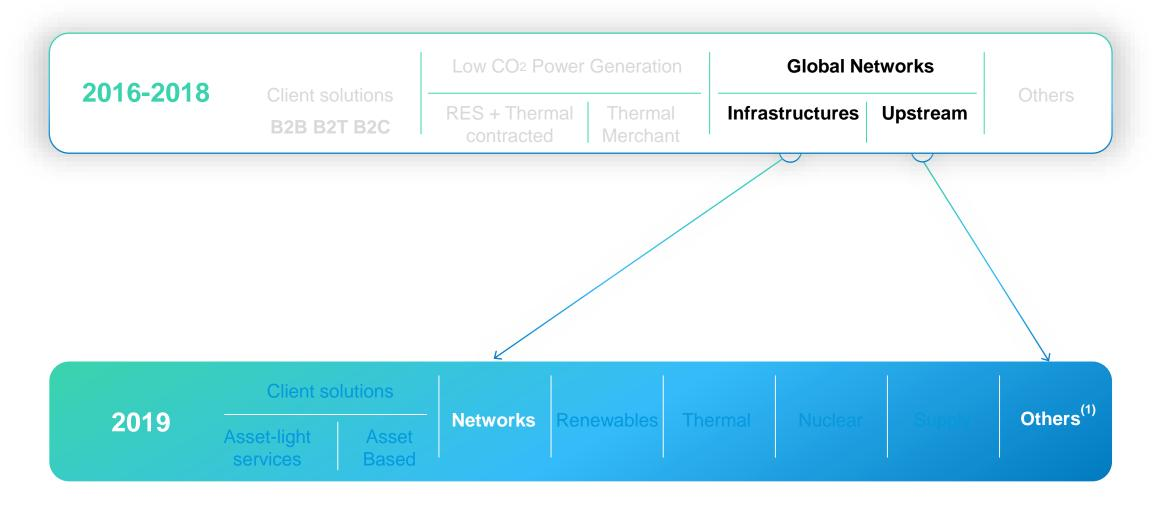
PROFORMA NEW REPORTING



CHANGES IN REPORTING









New geographical segments	Business units			
	France RES, France BtoB, France BtoC, France Networks,	Client Solutions	Asset-light Services	BtoB & BtoT services, Tractebel
France	Entreprises & Collectivités (French BtoB supply), GRTgaz, GRDF, Elengy, Storengy		Asset Based	DHC, Suez Environnement
Rest of Europe	Benelux, UK, NECST, Generation Europe	Networks	Gas and power i	nfrastructures
Latin America	Brazil, LATAM	Renewables	Wind, solar and	hydro (excl. pumped storage)
USA &		Thermal	Gas, coal and hand merchant)	nydro pumped storage (contracted
Canada	NORAM	Nuclear	Belgium and Fra	nnce (drawing rights)
Middle East, Asia & Africa	Africa, MESCAT, China, APAC	Supply	Supply BtoB inc	cl Giants from GEM and BtoC (incl ices)
Others	GEM, Tractebel, GTT, SUEZ, Newcorp, Others (Solairedirect, EPS, EVBox, Hydrogen, Digital)	Others	Corporate costs	s incl H2 BU, GTT, LNG US, Touat ding Giants)



EBITDA 2018⁽²⁾

	Client s	olutions	Notworks	Danawahlaa	Thermal	Nuoloor	Supply	Others ⁽¹⁾	Total
	Asset-light Services	Asset Based	Networks	Renewables	Thermal	Nuclear	Supply	Others	lotai
France	380	453	3,499	496			337		5,164
Rest of Europe	302	70	122	128	577	(559)	342		982
Latin America	(3)	0	253	903	575		48		1,775
USA & Canada	27	33	1	20	46		38	59	224
Middle East, Asia & Africa	16	38	56	77	867		68		1,122
Others	37	102	(7)	(17)	(3)		10	(154)	(32)
Total	758	696	3,923	1,607	2,062	(559)	843	(95)	9,236

⁽¹⁾ Including corporate, GTT, LNG activities in Noram and GEM(2) Pro forma w/o IFRS16 figures, unaudited

EBITDA 2017⁽²⁾

	Client s	olutions	Networks	Danawahlaa	Thermal	Nuclear	Supply	Others ⁽¹⁾	Total
	Asset-light Services	Asset Based	Networks	Renewables	Thermal	Nuclear	Supply	Others	Total
France	328	441	3,389	343			337		4,834
Rest of Europe	266	62	156	138	578	135	345		1,681
Latin America	(1)	0	213	907	557		32		1,709
USA & Canada	30	17	1	20	56		44	56	224
Middle East, Asia & Africa	9	14	27	20	1,135		68	0	1,272
Others	44	126	(12)	(51)	(13)	(17)	(19)	(579)	(521)
Total	676	659	3,772	1,377	2,314	118	806	(523)	9,199

⁽¹⁾ Including corporate, GTT, LNG activities in Noram and GEM(2) Pro forma w/o IFRS16 figures, unaudited

EBITDA 2016⁽²⁾

	Client s	olutions	Networks	Danamaklaa	Thomas	Nuclear	Supply	Others ⁽¹⁾	Total
	Asset-light Services	Asset Based	Networks	Renewables	Thermal	Nuclear	Supply	Others	Total
France	362	382	3,459	313			257		4,773
Rest of Europe	220	70	123	113	476	506	222		1,731
Latin America	4		160	907	595		31		1,696
USA & Canada	29		5	14	369		58	53	527
Middle East, Asia & Africa	0	3	16	15	1,086		50	(7)	1,162
Others	44	120	(14)	(18)	(15)	(58)	(4)	(455)	(399)
Total	659	576	3,749	1,344	2,511	447	614	(409)	9,491

⁽¹⁾ Including corporate, GTT, LNG activities in Noram and GEM(2) Pro forma w/o IFRS16 figures, unaudited



COI 2018⁽²⁾

	Client s	olutions	Networks	Danawahlaa	Theymal	Nuclear	Cumple	Othoro(1)	Total
	Asset-light Services	Asset Based	Networks	Renewables	Thermal	Nuclear	Supply	Others ⁽¹⁾	Total
France	288	260	2,016	258			210		3,033
Rest of Europe	232	33	82	76	402	(1,057)	277		46
Latin America	(6)	0	194	754	366		47		1,355
USA & Canada	10	19	1	12	33		18	59	151
Middle East, Asia & Africa	13	38	54	60	676		52		893
Others	29	45	(7)	(17)	(3)		10	(409)	(353)
Total	566	396	2,340	1,142	1,474	(1,057)	615	(350)	5,126

COI 2017⁽²⁾

	Client s	olutions	Networks	Renewables	Thermal	Nuclear	Summly	Others ⁽¹⁾	Total
	Asset-light Services	Asset Based	Networks	Renewables	rnermai	Itaoloai	Supply	Others	Total
France	255	245	1,941	132			217		2,790
Rest of Europe	200	28	109	89	364	(351)	278		716
Latin America	(3)	0	161	755	332		32		1,277
USA & Canada	12	11	1	17	48		29	56	174
Middle East, Asia & Africa	(10)	13	25	17	923		48	0	1,016
Others	38	100	(12)	(75)	(13)	(17)	(20)	(803)	(801)
Total	491	397	2,225	934	1,654	(369)	585	(747)	5,172

⁽¹⁾ Including corporate, GTT, LNG activities in Noram and GEM(2) Pro forma w/o IFRS16 figures, unaudited

COI 2016⁽²⁾

	Client s	olutions	Notworks	Denewahlee	Thermal	Nuclear	Supply	Others ⁽¹⁾	Total
	Asset-light Services	Asset Based	Networks	Renewables	Thermal	Nuclear	Supply	Others	lotai
France	280	208	2,068	70			137		2,763
Rest of Europe	154	34	72	47	204	196	183		890
Latin America	1		120	772	360		31		1,284
USA & Canada	13		2	14	346		56	53	483
Middle East, Asia & Africa	1	1	14	8	908		20	(29)	923
Others	39	139	(14)	(47)	(15)	(58)	(4)	(747)	(707)
Total	488	382	2,263	864	1,803	138	423	(724)	5,636



GROSS CAPEX NET OF DBPSO 2018⁽²⁾

	Client s	Client solutions		Danawahlaa	Thormal	Nuclear	Supply	Others ⁽¹⁾	Total
	Asset-light Services	Asset Based	Networks	Renewables	Thermal	Nuclear	Supply	Others	Total
France	213	266	1,617	237			163		2,496
Rest of Europe	196	126	58	29	145	749	99	28	1,430
Latin America	134		134	1,022	464		(1)	5	1,758
USA & Canada	221	126		458			98	15	918
Middle East, Asia & Africa	84	1	10	238	214		69		616
Others	60	61		6			14	284	425
Total	907	579	1,819	1,991	823	749	443	333	7,643

GROSS CAPEX NET OF DBPSO 2017⁽²⁾

	Client s	olutions	Networks	Danamahlaa	Thermal	Nuclear	Supply	Others ⁽¹⁾	Total
	Asset-light Services	Asset Based	Networks	Renewables	Thermal	Nuclear	Supply	Others	Total
France	277	272	1,718	97			163		2,527
Rest of Europe	448	96	52	52	147	558	92	23	1,469
Latin America	4		51	1,382	799			4	2,241
USA & Canada	80	133		6	29		49	19	316
Middle East, Asia & Africa	16	660	8	76	100		32	(5)	887
Others	99	244		536	3	10	16	519	1,428
Total	924	1,405	1,829	2,148	1,079	569	353	560	8,867

GROSS CAPEX NET OF DBPSO 2016⁽²⁾

	Client s	olutions	Networks	Danawahlaa	Thormal	Nuclear	Supply	Others ⁽¹⁾	Total
	Asset-light Services	Asset Based	Networks	Renewables	Thermal		Supply	Others	Total
France	103	318	1,552	470			84		2,527
Rest of Europe	77	40	55	40	164	571	61	5	1,012
Latin America	3		28	238	766			1	1,037
USA & Canada	267		5	10	189		45	2	519
Middle East, Asia & Africa	9	2	4	4	127		19	47	212
Others	80			434		41	21	349	925
Total	539	359	1,645	1,196	1,246	612	230	403	6,231

DISCLAIMER

Forward-Looking statements

This communication contains forward-looking information and statements. These statements include financial projections, synergies, cost-savings and estimates, statements regarding plans, objectives, savings, expectations and benefits from the transactions and expectations with respect to future operations, products and services, and statements regarding future performance. Although the management of ENGIE believes that the expectations reflected in such forward-looking statements are reasonable, investors and holders of ENGIE securities are cautioned that forward-looking information and statements are not guarantees of future performances and are subject to various risks and uncertainties, many of which are difficult to predict and generally beyond the control of ENGIE, that could cause actual results, developments, synergies, savings and benefits to differ materially from those expressed in, or implied or projected by, the forward-looking information and statements. These risks and uncertainties include those discussed or identified in the public filings made by ENGIE with the autorité des marchés financiers (AMF), including those listed under "facteurs de risque" (risk factors) section in the document de référence filed by ENGIE (ex GDF SUEZ) with the AMF on 20 march 2019 (under no: D.19-0177). Investors and holders of ENGIE securities should consider that the occurrence of some or all of these risks may have a material adverse effect on ENGIE.

© ENGIE 2019

FOR MORE INFORMATION ABOUT ENGIE

Ticker: ENGI

+33 1 44 22 66 29

ir@engie.com

http://www.engie.com/en/investors-area/

Download the new ENGIE Investor relations app!



FOR MORE INFORMATION ABOUT FY 2018 RESULTS: http://www.engie.com/en/investors/results/results-2018/