

## Emerging Sustainable Technologies

Report from 2020 Technology Watch

Authors: Elodie Le Cadre Loret, Jan Mertens, Jean-Pierre Keustermans, Monique Créach

Based upon discussions with ENGIE LABS experts

Laurent Baraton, Koenraad De Bauw, Emmanuel Girasa, Jim Gripekoven, Han Ngoc Huynh Thi, Maxime Hervy, Yilmaz Kara, Nouaamane Kezibri, Hélène Lepaumier, Camel Makhloufi, Jos Menting, Lionel Nadau, Ana Novak-Zdravkovic, Célestin Piette

### Edito

We must act now to accelerate our goal of a carbon neutral energy transition. The International Energy Agency published in September 2020, their Energy Technology Perspectives stating that to reach our net-zero carbon emission ambition by 2050, we will need lots of technologies that are today not mature yet. It is estimated that about 75 % of the emission reduction effort will have to come from these non-mature technologies. This does not mean, that they must be invented from scratch; but rather a fast upscaling from existing technologies in laboratories up to pilots, up to demos and finally into the market is crucial and the energy sector is not the only one concerned.

It is extremely hard to predict next technology breakthroughs but, in this document, we present topical areas that we think will offer non-trivial benefits and impacts on this transition. ENGIE is not only keeping a close eye on their development but has the ambition to help bringing these technologies to the market in an increased pace; through piloting and demonstrating.

There is not one technology that has the potential to overcome the challenge alone so working on a variety of technologies related to energy production, transport, storage and use is crucial. The challenge is also too large to overcome alone as a person/company/sector, we must collaborate. The document has little pretention apart from inspiring its readers and it is in the context of this spirit of collaboration that this document is written and published.

Dr. Jan Mertens, Chief Science Officer @ENGIE, Visiting Professor @Ugent Dr. Elodie Le Cadre Loret, Lead Science Advisor @ENGIE

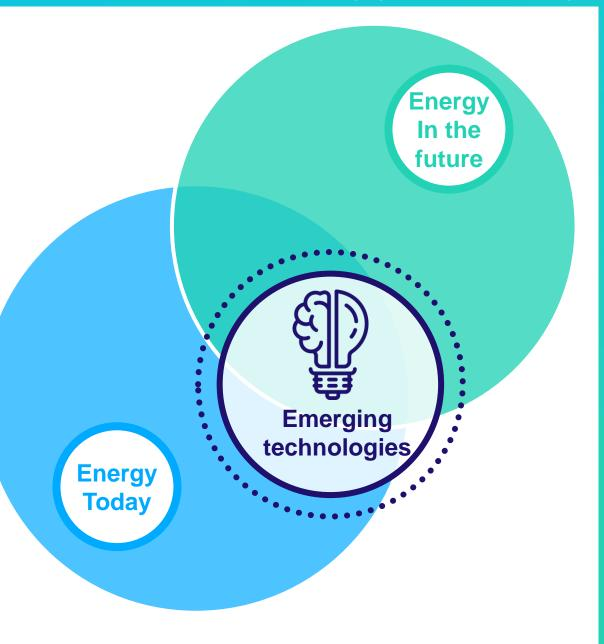
### Just before the start...

**Objective of this document** 


Present a selection of emerging technologies that:

- Impact energy today
- Very likely will impact energy in future
- May impact energy directly or indirectly even though today they seem far away from our current and 'planned' future activities...

So where possible link is made with our activities but not always straightforward TODAY...



### Introduction



Green energy is the key enabler for solving the top 10 issues that we face



Only 25 % of the required CO<sub>2</sub> emissions to meet carbon neutrality can be achieved using mature technologies



CO<sub>2</sub> as a resource will be part of the portfolio of technologies required to meet carbon neutrality

### **Green energy is the key enabler for solving the top 10 issues that we face**

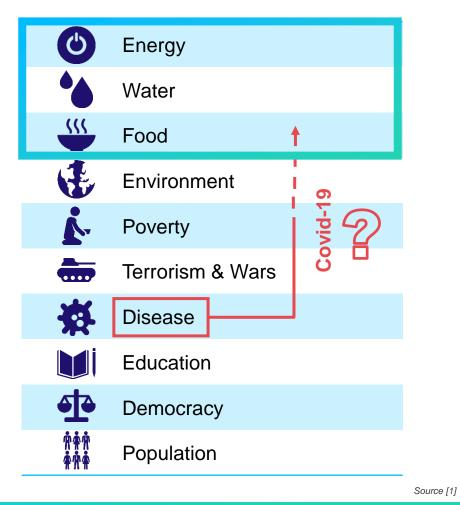
#### We need to adress the first three structural challenges to ensure having the means to fight the other ones!

1986 Nobel Prize-winning chemist, Professor Richard Smalley identified what he felt were the top 10 issues facing the world and their link with energy:



"Clean water is a great example of something that depends on energy. And if you solve the water problem, you solve the food problem."

R. Smalley, 2005

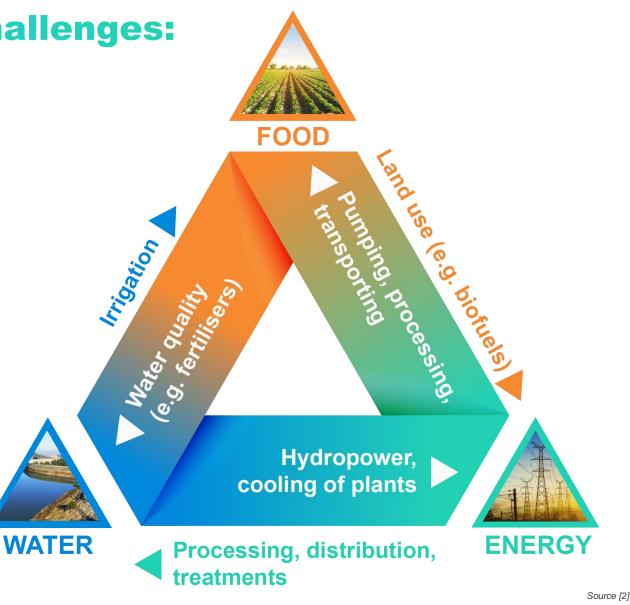


### Let's focus on the first 3 challenges: the nexus approach

Water > < Food: Water is the keystone for the entire agro-food supply chain.

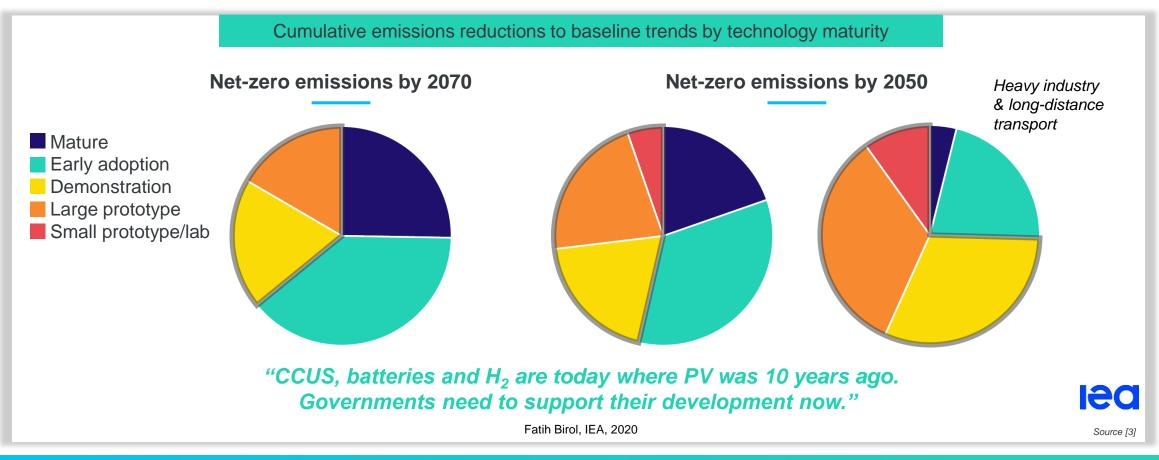
**Food** Energy: Energy is an essential input throughout the entire agro-food supply chain, from pumping water to processing, transporting and refrigerating food.

Energy Water : While water plays a key role in energy production, energy is required to process and distribute water, to treat wastewater, to pump groundwater and to desalinate seawater.



# More than half of the emissions reduction will have to come from currently non-mature technologies

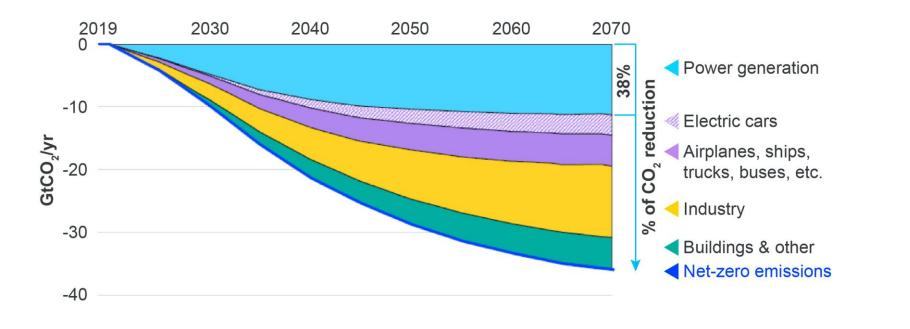
We need to speed up R&D and Innovation!



# For these non-mature technologies, green electricity generation is crucial but not sufficent as it will only reduce our overall emissions by 38%

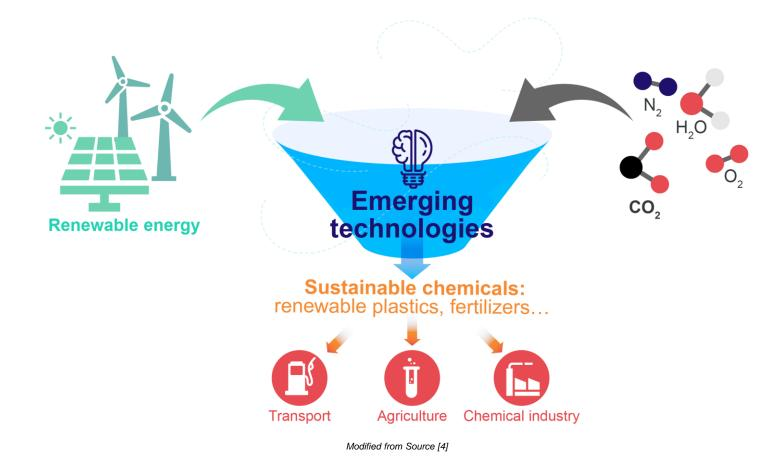
We will need also green molecules (gases/liquids) for industry, building and transport

Global CO<sub>2</sub> emissions redutions in the Sustainable Development Scenario, relative to baseline trends



**le**0

# Why the carbon neutral energy transition will require lots of Carbon (C)? Because $CO_2$ as a resource will be part of the portfolio of technologies required to meet carbon neutrality



BUT "Due to efficiency losses in capturing and converting atmospheric CO<sub>2</sub>, the production of renewable molecules will increase the overall demand for renewable energy drastically."

Mertens, Belmans and Webber, 2020

### **Emerging Sustainable Technologies**







**Emerging Sustainable Technologies** 



Direct Air Capture for circular carbon economy

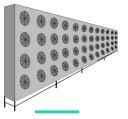
### **CO<sub>2</sub> capture from the air: myth or reality?**

### Technology wise, a reality

 Carbon dioxide can be removed from ambient air through chemical processes based on acid-base reactions. Direct Air Capture (DAC) is comparable to the respiratory system or the photosynthesis.



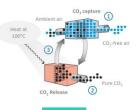
The system moves the air to the process *Tree* 



**SYSTEM** Fans are processing air through large contactor arrays

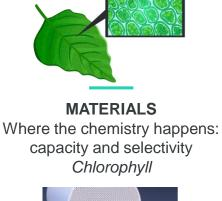


The process releases captured gases from the material *Photosynthesis* 



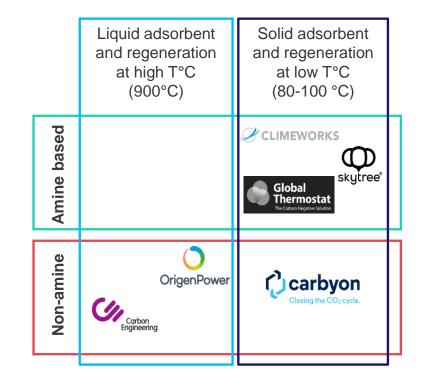
**PROCESS** Cyclic process: absorption on materials and desorption by heat

Modified from Source [6]





MATERIALS Contactor: solvent or solid sorbent



Sources [6], [7]

### Why capture from the air when there are so many concentrated CO<sub>2</sub> sources?

### **Advantages**

- DAC can capture the CO<sub>2</sub> emitted by decentralized sources (e.g. transport)
- It can be decentralized towards sites that offer a cheap source of renewable electricity and heat
- Deployed closed to CO<sub>2</sub> storage sites, DAC becomes a Negative Emission Technology (NET)
- Its modular construction means many of them can be built which can drive down cost

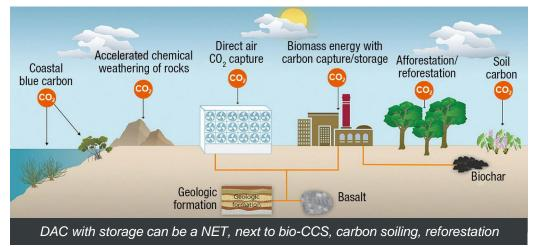
### Challenges

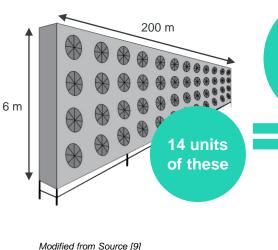
 $CO_2$  in the atmosphere is highly diluted (~400 ppm):

- Large energy footprint
- Cost
- Large land footprint

### These challenges can be overcome by:

- Contactor development
- Low carbon energy, such as waste heat in the case of low temperature DAC





Capture the same amount of CO<sub>2</sub> as this

115 m tall, 20 m large absorber

Sources [8], [9]

Petra Nova – 1.4 Mt CO<sub>2</sub>/year

### **CO<sub>2</sub> capture from the air: myth or reality?**

### Next 5-10 years a major milestone to go from myth to reality

The leading DAC technology developers are all striving for the first large scale demonstration where the economics and technology performances will be proven in an integrated business model (Enhanced Oil Recovery,e-fuels). 2025 will be a major milestone for DAC.

Roadmap	< 2015	2015- 2020	2025	2030	
	6	6	66	<b>666</b> 666	
	Prototype	Pilot	Demo	Commercial	
Tons/year	1	1000	10,000	> 1,000,000	
Proof	Material	Technology	Economics	Profit & Impact	

**Emerging Sustainable Technologies** 



### **Pumped Hydro Compressed Air**



### Hybridization of a mechanical solution (CAES) with a thermodynamic cycle offers a novel energy storage

### **Compressed Air Energy Storage (CAES)**



Hydrostor technology

#### Industrial development (Adiabatic CAES):

- Compressed air stored in reservoir (old mines, salt cavern, reservoir)
- Heat from compressed air stored in Thermal Energy Storage

#### **R&D** development (Isothermal CAES):

- Water sprayed during compression & expansion to avoid heating and cooling of compressed air
- Thermal storage = a water tank
- Hydraulic piston used to improve CAES efficiency

### Pumped Hydroelectric Storage (PHS)

#### Industrial development:

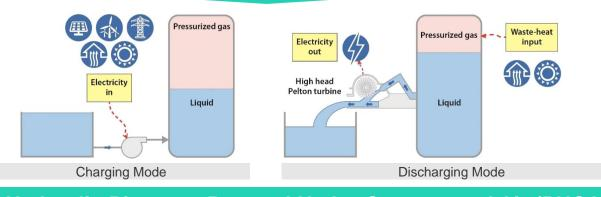
- An upper and lower reservoir are needed
- Searching for the highest possible elevation to reduce soil footprint

#### **R&D** development (PHCA):

- Replacing the elevation by compressed air cavity (or other pressurised fluid)
- Lower reservoir can be a water reservoir, a lake, a river, a sea or a low compressed air cavity



A concept of underground Adiabatic CAES developped by ENGIE



Hydraulic Piston based on new Pelton design to replace air expander used by CAES or to downsize PHS

#### Hydraulic Piston or Pumped Hydro Compressed Air (PHCA)

# Merging CAES and PHS: new opportunities for both systems

### **ADVANTAGES:**

- Trigeneration storage can be expected: heat, cold and power can be managed separately
- Containerised and scalable
- No geographical restriction (opportunity to use abandoned mines, tunnels,...) and limited water consumption
- Large-scale energy storage for offshore market
- Benefits from PHS and CAES demonstrations around the world which are cost-effective and reliable

### **CHALLENGES:**

- Optimisation of the pump-turbine design for increasing the cavern depth of discharge and for addressing high pressure
- Thermal management of the process to tackle different objectives:
  - Maximizing electrical power requires a gas that does not heat up too much or very fast heat exchanges to approach isothermal compression.
  - Conversely, a thermally oriented system will seek to heat and cool while limiting exchanges with the water
- Cost

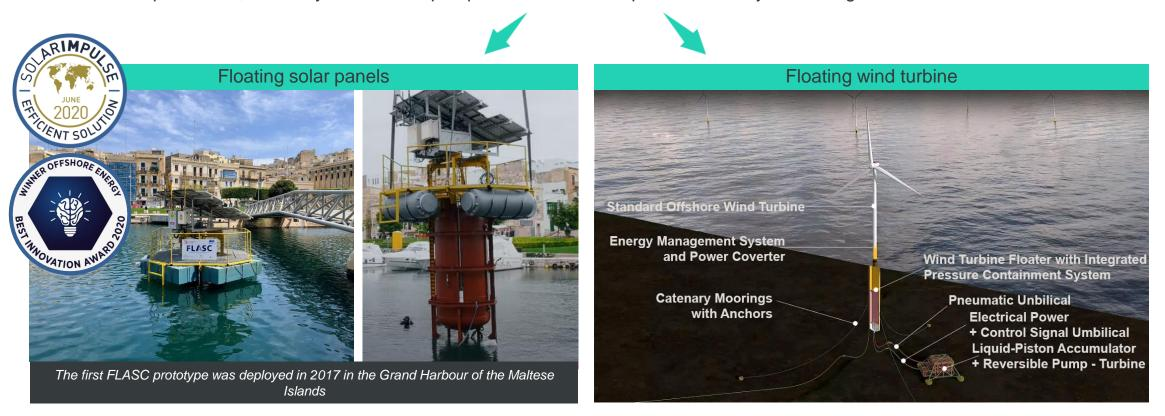


### THESE CHALLENGES CAN BE OVERCOME BY:

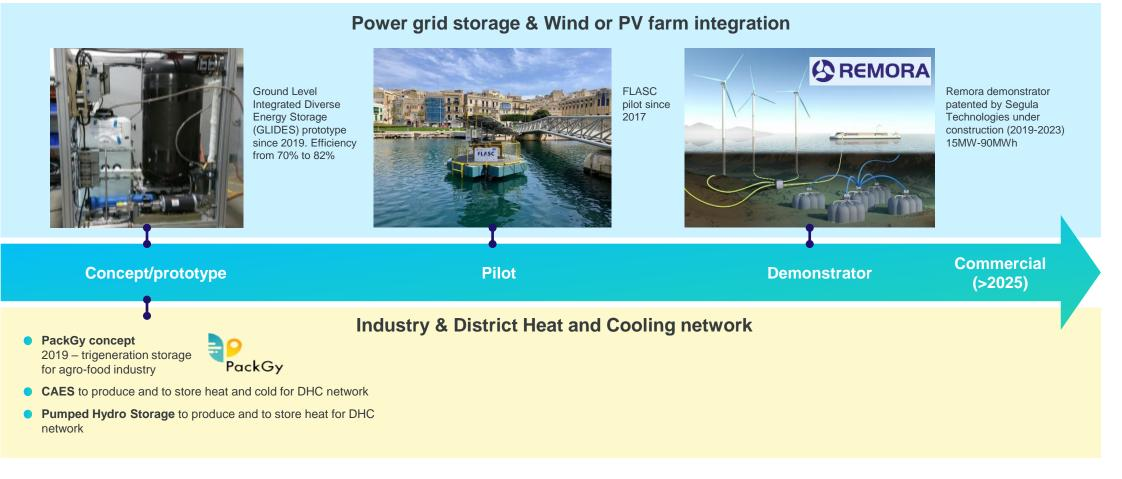
- Combining different kind of turbines or using multi-stage turbines
- Including heat exchangers into the cavern to recover or to bring energy

### **Towards the commercialisation of the offshore Hydro-Pneumatic Energy Storage (HPES) concept**

Energy storage device (ocean CAES) can be integrated directly into a floating offshore platform. Thus energy is stored using a Hydro-Pneumatic Liquid Piston, driven by a reversible pump-turbine. Electrical power efficiency could be greater than 70%.



## An emerging topic with projects already developing commercial facilities



**Emerging Sustainable Technologies** 





### Small Modular Reactor

# **Small modular reactors (SMRs) are commonly defined as nuclear reactors of 300MWe equivalent or less, designed with modular factory fabrication**

Prevent the release of radioactive material into the

environment in adverse conditions. Protect the

reactors from external interactions (natural

disaster, industrial hazards...)

#### Water pool

Provide an ultimate **heat sink** that passively cool-down the reactor is brought back when normal operation conditions are not met.



#### **NuScale Power Modules**

**Reactor building** 

Supply steam independently from the other power modules

Various images, text, or other works included in this material are copyright © 2007 or later by NuScale Power, LLC. All rights reserved. The works owned by NuScale Power, LLC may not be copied or used to create derivative works without NuScale's express permission.

#### **Steam line**

Transport the steam toward it's **desired applications**: turbine for electric generation or heat network for co-generation applications

**Containment Vessel Prevent the release** of radioactive materials and protect from external interaction

Reactor Pressure Vessel Ensure the integrity of the primary circuit

#### Warm coolant rising channel Guide the natural circulation of the expanding cooling water through the heat exchanger to produce steam. Concepts use alternative coolants (molten-salt, helium...)

#### Nuclear Core

Contain the uranium assemblies within which **nuclear reactions** occur liberating a large amount of heat

### SMRs bring sensible answers to crucial questions relative to nuclear economy

### Turning waste into watts

- Reduce nuclear waste by extracting more energy from same quantity of uranium
- Provide an alternative route for the radioactive waste produced in our current fleet
- Cut down lifetime of nuclear waste by burning long-lived radioisotopes in advanced fastneutron reactors

### Investment-grade new build projects

- Reduce the financial burden of ultra-large infrastructure projects thanks to smaller projects
- Mass production of standardized and simplified design in a factory (rather than custom-built on site) which can drive down cost
- Streamline delivery process

#### **Inherently safer**

- Reduce significantly the risk of severe accident by making them unlikely
- Passively cool down the reactor thanks to natural phenomena
- Reach safe state without human intervention
- Evacuation of population is not needed in case of accident

### Enabler of neutralcarbon transition

- Better size compatibility with market demand for non-electric usage: district heating, hydrogen production, desalination...
- Flexibility of operation foster the penetration of intermittent renewables
- Alternative coolant & higher temperature to enable farreaching application: industrial heat & GWh-scale energy storage

# SMR is already in development globally with 2 demonstration plants already built

NuScale (Fluor) TRL 6 Multi-module Pressurized Water Reactor. Under licensing by US-NRC for demonstration at Idaho National Lab site by 2029

IMSR (Terrestrial) TRL 4

Thermal molten salt reactor.

construction in Canada & US

Under licensing for

Various images, text, or other works included in this material are copyright © 2007 or later by NuScale Power, LLC. All rights reserved. The works owned by NuScale Power, LLC may not be copied or used to create derivative works without NuScale's express permission.

**BWX-300 (GE-Hitachi) TRL 6** SMR version of the large scale ESBWR, already licensed by the US-NRC

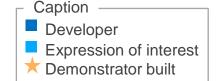
SSR-W (Moltex) TRL 3 Fast molten salt reactor. Under design for construction at NBP Point Lepreau site in Canada



KLT-40S (Rosatom) TRL 8 First floating nuclear power plant using mature icebreaker technology



HTR-PM (CGN) TRL 7 First high temperature gas cooled reactor (Gen IV). Demonstrator built and full-scale now under commissioning



# The known challenges from this high technology requires qualified and experimented human ressources

/	

#### 1. International Licensing strategy

- Multi-lateral harmonisation
- Country of origin approach: passport-like certification
- Pre-licensing for early regulator feedback & overall process de-risking

#### 2. Improved value chain

- Built-in design lessons learned from recent projects
- Advanced manufacturing techniques for major component price crunch
- New delivery process for site decongestion

#### ) 3. New stakeholder organisation


- Multi-national alliance
- New financing models: user-owned, crowdfunding & wealthy backers
- Canada as the world SMR hub
- Fermi (Estonia): the European test bench

#### -) 4. Technological readiness

- New materials qualification (alloy 617...)
- "Cook & look" approach with test loops: physicalchemical behaviour mapping, I&C hardware development...
- Growing government funding for National and Private Research Labs

- Challenge transversal to all SMR technologies
- Challenge specific to Advanced (non-water) Reactor technologies







**Cybersecurity and biomimicry for society resilience** 

## How to keep systems cyber-secure while enlarging the digital footprint?

### **Resilience is needed**



Cyber Attack on digital equipment

Viruses

• ...

- Targeted and non-targeted attacks
- Disgruntled people

#### Lost of

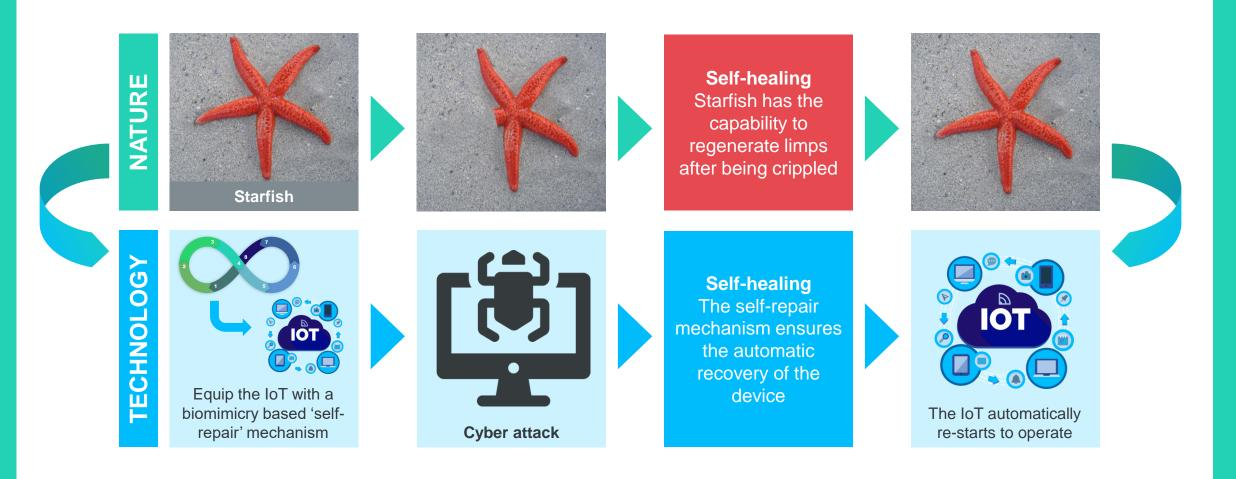
- Confidentiality
- Avalability
- Integrity



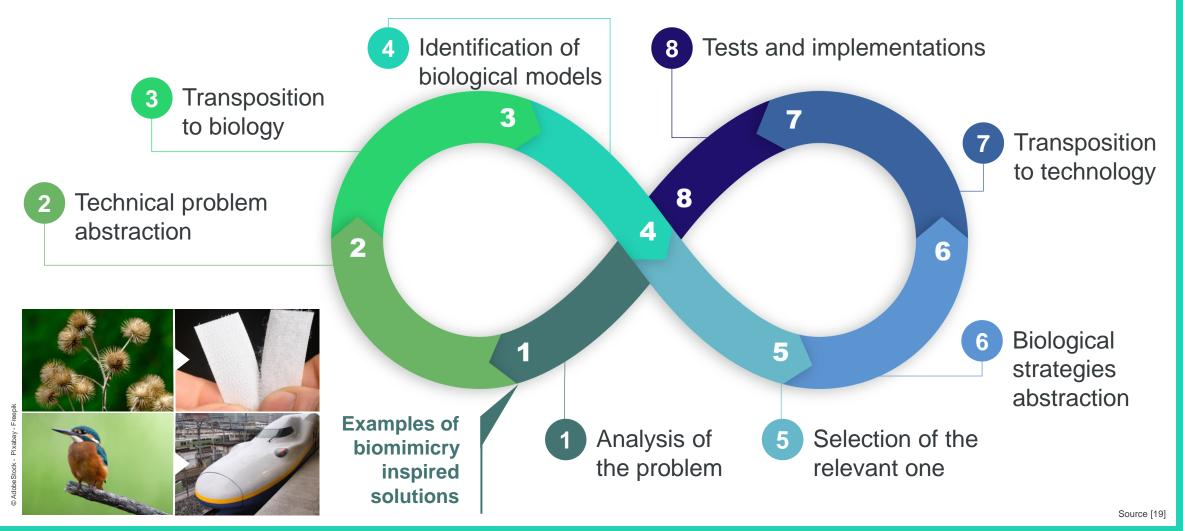
#### **Impacted IoT**

- Loss of production & revenues
- Damage of equipment
- Harm people
- Reputational damage
- Non-compliance

### We can learn from nature on how to equip IoT devices with a mechanism to self-repair after being cyber-attacked



### The biomimicry eight steps loop method



Self-healing

Laborelec

### **Comparison of different biomimicry projects** available around the world

#### Human Immune System- for immune response **ENGIE STARFISH** SMART GRID **Bio-inspired IoT system IMMUNE SYSTEM** self-restortion **Bio-inspired security** · Belgium, ENGIE architecture for Smart Grids · 2020 · Bangladesh, International Islamic University Chittagong

· 2016

#### **Eusocial bahaviours** in ant colonies

### **DIGITALANTS<sup>TM</sup>**

**Ant-based Cyber** Defense

 USA, Pacific Northwest National Laboratory

· 2011

**Bio-phenomena:** Ant colony

### SWARM INTELLIGENCE

Wireless Sensor Network (WSN) Cybersecurity

 India, Sri Venkateswara College of Enginnering

· 2017

Human Immune System

### 5 6 FUZZBUSTER

**Towards Adaptive** Immunity from Cyber Threats

- USA, Smart Information Flow Technologies (SIFT)
- · 2011

Human Immune **System-Antibodies** 

### **CYBERIMMUNITY:** DARK TRACE

9

#### **Enterprise Immune**

#### System

- United Kingdom Darktrace
- · 2017





**Emerging Sustainable Technologies** 



Sustainable catalysts as energy transition enablers

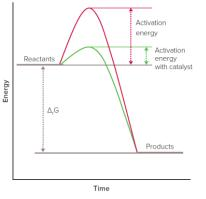
### **Catalysis is a key enabling technology for energy transition**

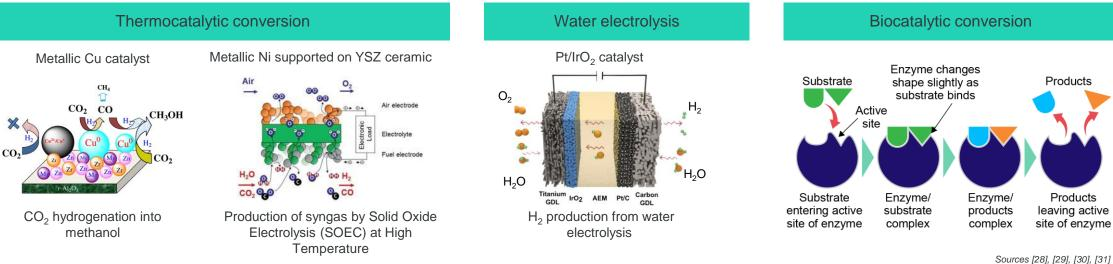
- Both energy (heat, electrons, photons) and catalyst are required to convert thermodynamically stable molecules, i.e. H<sub>2</sub>O and CO<sub>2</sub>, into value-added products.
- Catalysts are chemical substances increasing the reaction rate without being consumed to reach the chemical equilibrium at a suitable temperature. They do not change the thermodynamics and can be used cyclically.

#### • Its performance is driven by:

- Its composition (nature of the metal, enzyme...)
- Structure / morphology / microstructure
- Type and nature of support
- Immobilization method
- A catalyst is specific for each final product, reaction conditions and type of process:

### Comparison of activation energy with (green) and without (red) a catalyst

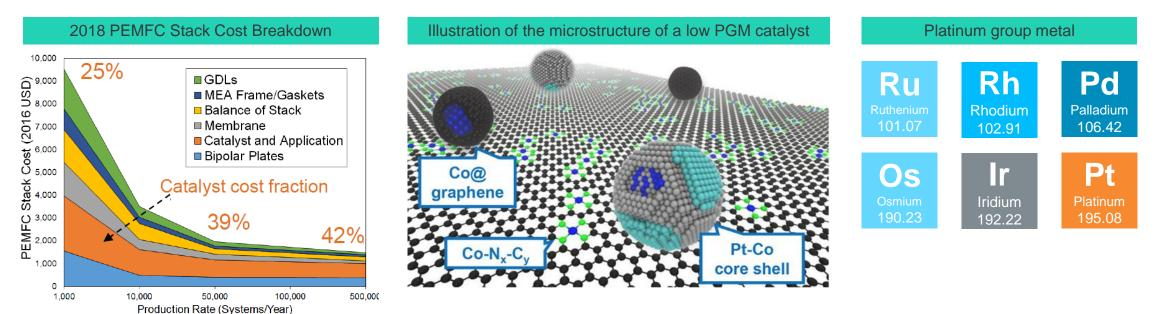




# Platinum group metal (PGM) catalysts dominate today's applications

### CHALLENGES

- Even at high production volumes, the PGM catalyst is expected to represent a significant part of the fuel cell cost.
- The wide development of electrochemical processes, that bridge the molecule-based economy with a green electricity production should avoid the intensive use of PGM materials. As such, a large scientific effort is devoted to the development of low-PGM and PGM-free catalysts.
- Developments of new catalytic materials with improved performance are focused on composition and microstructure.



### **Conventional catalysts**

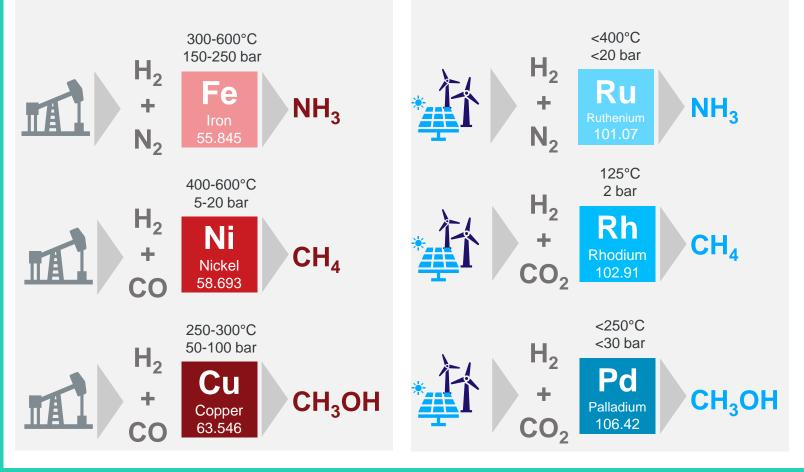
- × Fossil fuel feedstock
- × Harsh reaction conditions
- Low process flexibility
- ➤ Low catalyst activity
- Abundant and cheap materials

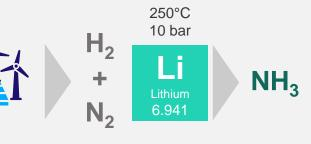
### **Alternative catalysts**

- Renewable feedstock
- Mild reaction conditions
- Higher process flexibility
- Higher catalyst activity
- Rare and expensive materials

### **Tomorrow's catalysts**

- Renewable feedstock
- Mild reaction conditions
- High process flexibility
- High catalyst activity
- Non-transition metals







### Future catalyst will have to be based on earth-abundant materials and will require to work at moderate pressure and temperature ultimately

The biocatalytic approach could allow the convergence of both approaches

### **ADVANTAGES**

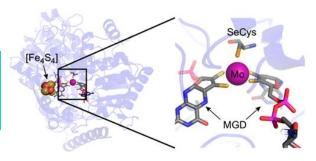
Mimicking the reactions taking place in living organisms, biocatalysis has many attractive features in the context of green and sustainable chemistry:

- Mild reaction conditions: ambient temperature and pressure
- High flexibility
- Efficient
- Highly selective
- Sustainable : biodegradable catalyst (enzyme)

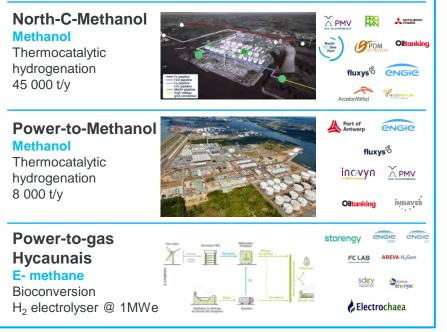
Formate dehydrogenase with focus on the active site of Mo for the CO<sub>2</sub> reduction into formate

### CHALLENGES

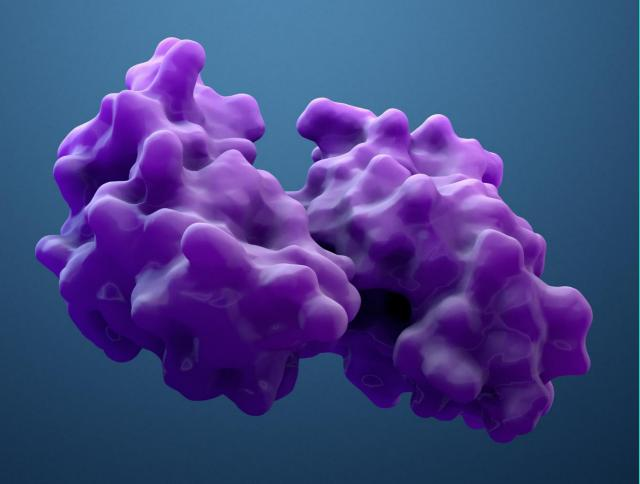
- Recycling biocatalysts
- Development of more stable biocatalysts according to two different approaches:
- Keep wild type organisms / enzymes and select organisms that live in extreme environments as these will be naturally more stable.
- Engineer it using genetic tools



Over the last few years, an increasing number of pilot and demonstration emerges.



**Emerging Sustainable Technologies** 



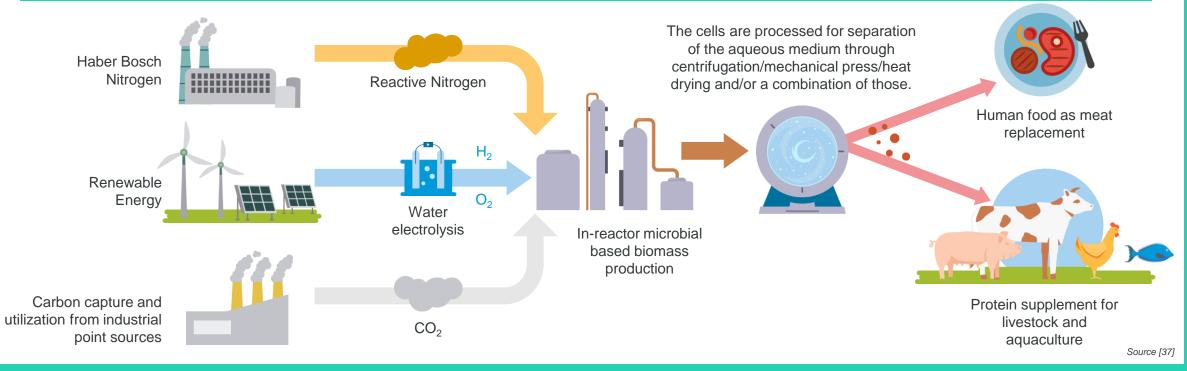


### **Power-to-proteins**

# Power-to-proteins approach consists in the production of a protein-rich material by bacterial cultures using electrolytic H<sub>2</sub> as energy source

 Commonly used microorganisms are hydrogenotrophs like Cupravidius necator, Rhodococcus opacus or Hydrogenobacter thermophiles. These bacteria oxidize hydrogen in anaerobic conditions to power their metabolism and accumulate proteic biomass at high rates (kg/m<sup>3</sup>.h scale)

Power-to-protein concept for food/feed production: a process that decompartmentalize energy, biology and agriculture sectors.

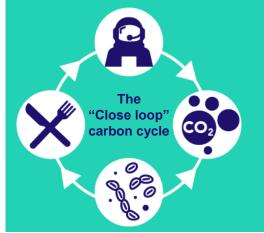


# This no-brainer protein production pathway remains to be demonstrated economically at scale and socially accepted



Parameter	Animal based	Vegetable based	Microbial
Land footprint	High and only arable	Medium and only arable	Low and can be barren
Water use	High	High	Low
Greenhouse gases footprint	High	Medium	Low
Production time	Days to years, non seasonal	Months, seasonal	Days, non seasonal
Proteic efficiency	Low	Low	High
Nutrients environment spillover	Large, linked to vegetal feed needs	Large, through N emissions when fertilisers are applied	Close to 0
Resilience towards climate change	Low due to ecosystems change		High as it is decoupled from the environment
Pesticide and antibiotics use	Yes		No
Sterile environment	No	No	Yes

Comparison of animal, vegetable and bioconversion protein production pathways.



#### Food for astronauts?

Food cargo is a large expenditure when it comes to space exploration. Producing it autonomously is thus a huge opportunity. Power-to-proteins was actually initially developed for that application by NASA and still viewed as a long-distance space exploration enabler.

#### CHALLENGES:

- Foremost challenge is to make it renewable and economical as hydrogen is the main cost
- Social acceptance of eating a microbe or eating meat produced on microbes.

#### A dynamic portfolio of start-ups developing the subject at different stages and with different focuses. Oil and gas as well as electricity utilities are partnering

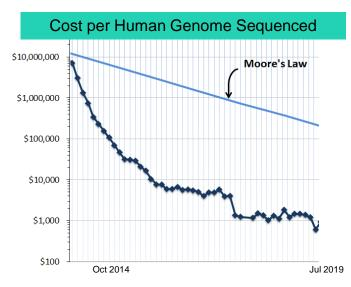


# The steadily growing biotech economy is experiencing an ever growing momentum pulled by key enabling technologies to harness biology without wasting resources

Biotechnologies have been ever rising since a couple of decades through 3 main different sectors: **Industrial**, **pharmaceutical** and **agricultural applications**. Today, pharma sector is leading but the grow is cross sectorial.

Currently, an **even stronger development** of the sector is observed due to several factors:


- Dropping DNA sequencing costs to access massive information
- Artificial intelligence (especially machine learning) developments to manage the massive amount of data
- CRISPR/Cas9 development, a genetic editing tool to screen large number of precisely edited mutants
- Laboratory increasing **automatization** capacity





# Similarities with the informatics wave?

Actors in the field sometimes compare this evolution to the computer and IT revolution that occurred the past decades as both show **impressive growth and several similar concepts** 



"Blank" chassis	"Evolutionary" based		
	chassis		
Constructed by modules (parts)			
Behavior code based			
Non self replicative	Self coding and self		
	replicative		
Possible contamination by external code			
Similarities with IT exists but fundamental differences			



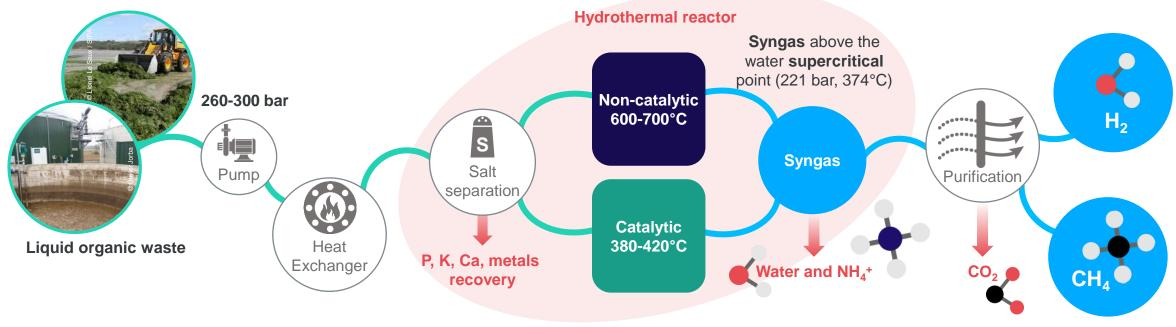
**Emerging Sustainable Technologies** 

Hydrothermal gasification of biomass and waste

# Hydrothermal Gasification converts liquid organic waste into green gases in contrast to pyrogasification processes which valorize dry organic waste



#### Hydrothermal Gasification is gasification in hot compressed water which uses water in a supercritical state



**Production of syngas, CH<sub>4</sub>, H<sub>2</sub>, or chemicals** 

- Raw syngas can be valorized either directly for heat and/or electricity production, or purified to clean CH<sub>4</sub> or H<sub>2</sub>, or converted into chemicals.
- CH<sub>4</sub> content reaches 50-60% in catalytic conversion, and up to 90% when H<sub>2</sub> is co-injected in the gasifier
- $H_2$  concentration can achieve 50-75% in syngas

#### Hydrothermal Gasification is either a complementary or competitive alternative pathway for green gas production from organic waste

#### **ADVANTAGES**

- Complementary to pyrogasification process which valorizes dry organic waste and to anaerobic digestion (AD) by valorizing liquid digestates in saturated spreading zones
- Efficient production of CH<sub>4</sub> or H<sub>2</sub> depending on the operating conditions and process chain (CH<sub>4</sub> production is doubled compared to AD)
- Fast conversion (<10min) → compact units (10 times more compact than AD)</li>
- Co-production of minerals (P, K, Ca) and NH<sub>4</sub>+ possibly valorized as fertilizer -> extra-revenues
- Low quantity of **final solid residue** generated
- No problem by using only one type of feedstock contrary to AD

#### CHALLENGES

- Operating with high pressure and high temperature
- Optimisation of minerals separation to avoid plugging of the gasification reactor
- Preventing from catalysts deactivation by poisoning (sulfur compounds) and plugging (minerals precipitation)
- Scaling-up and simplifying the installation operation
- Potentially in competition with anaerobic digestion since both sectors valorize liquid organic fuels
- Uncertainty on profitability due to costly alloys for reactor and equipment to withstand operating conditions and corrosion

**Gas companies and** transport infrastructures are involved in the development of the sector by providing support to technology developers and to initiate pilot or demonstration projects



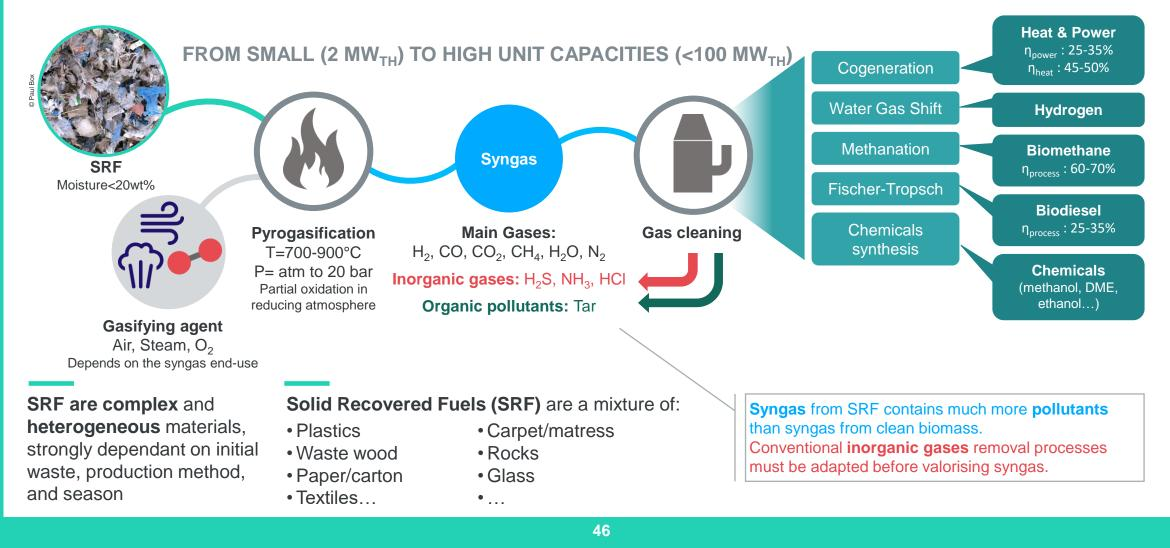


#### **Emerging Sustainable Technologies**



# **Pyrogasification of waste (Solid Recovered Fuel)**

#### **Pyrogasification of Solid Recovered Fuel (SRF) is an efficient** way to convert dry waste into several energy carriers



#### **Pyrogasification of dry wood is a mature technology also flexible to turn various waste into valuable end-products in the future**

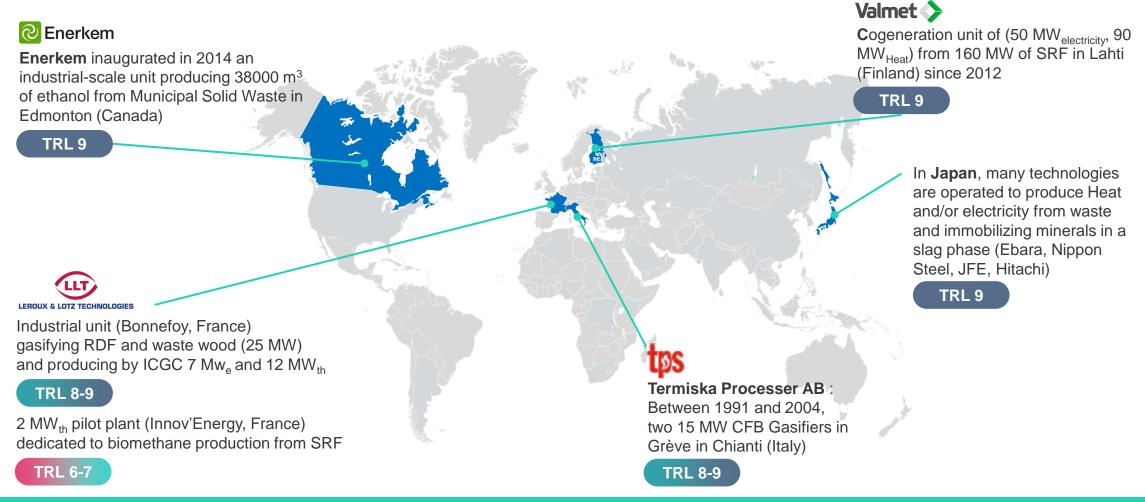
#### **ADVANTAGES**

- It reduces waste dumping and its impact on Health & Environment
- SRF are low cost materials: from -20 to + 90 €/ton depending on the country and the quality
- SRF represents a large, increasing, and available resource
  → Lowering the stress on biomass supply
- Mix of SRF with conventional biomass can be valorized in pyrogasification plants
- Small (2 MW<sub>th</sub>) to high (<100 MW<sub>th</sub>) unit capacities can be addressed by pyrogasification

#### CHALLENGES

- Costly pretreatments due to heterogeneity of waste
- Higher content of heteroatoms in SRF than in biomass, resulting in higher pollutants content in syngas and/or in fluegas (H<sub>2</sub>S, HCI, NH<sub>3</sub>)
  - Corrosion issues
  - Syngas cleaning process to adapt
- Higher ash content than in biomass: 15-35% for SRF from Municipal Solid Waste, 2-20% for SRF from Ordinary Industrial Waste.
  - Large quantity of solid residues to landfill in Hazardous
    Waste centers if no other valorization way is developed
- Fouling of apparatus (such as heat exchangers) due to high alkaline and particle contents
- Emerging market → competition for quality and quantity of SRF

#### While biomass pyrogasification has been widely proven, only few examples of waste pyrogasification are available







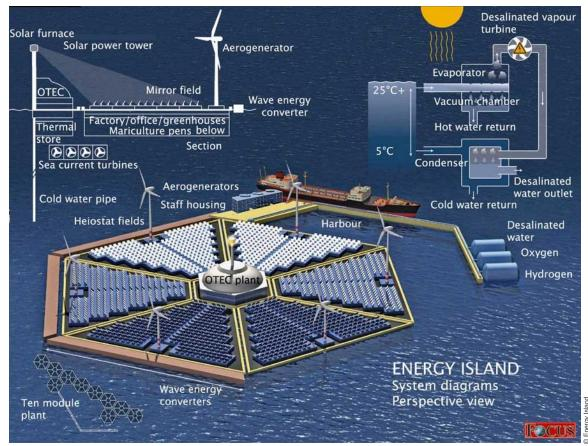
Multi-purpose offshore platforms

# Multi-purpose offshore platform is an oppportunity of exploiting synergies for activating (far-)offshore economic activities

What it is? a constellation of various offshore industrial and other activities, like renewable energy generation (wind, solar, wave,...), energy storage, aquaculture, desalination, marine research, security, etc.

The classification is often based on connectivity among activities, distinguishing:

- co-located systems share the same location (not the platform) and possibly common infrastructure
- combined structures share the same platform facility providing multiple technical and economical benefits to different combinations of production and/or service activities.
- island structures envisage to integrate four main industrial sectors: transport, energy, aquaculture and leisure.



# Compared to several single-use platforms, multi-purpose platforms reduce environmental pressure on the oceans but governance, public acceptance and still present technical issues make their implementation challenging

#### **ADVANTAGES**

- Shared infrastructure, resources and services for lowering the costs of offshore industrial activities
- Better reliability, increased energy yields and smooth output power due to combination of different power generation technologies
- Optimization of spatial planning and minimization of the impact on the environment

#### **CHALLENGES**

- Implementation of technologies with different maturity level
- Governance
- Environmental impact of large industrial offshore activities
- Safety and high technical risks for system integrity and reliability due to the dynamic mechanical loads, corrosion, biofouling, complex mooring needs, harsh weather conditions, etc.
- Manage the offshore local power grid, energy storage and electricity transport
- Public acceptance



Configuration of the industrial complex – energy, storage, transport, aquaculture, leisure

#### Their development is mainly supported by different European Commission research programs



# Ocean of Tomorrow within the FP7, with around 31 projects including:

- **MERMAID**: offshore wind farms, marine aquaculture and wave energy.
- **TROPOS**: deep Water Offshore Platform Harnessing and Servicing Mediterranean, Subtropical and Tropical Marine and Maritime Resources.
- H2OCEAN: harvesting wind and wave power and using it for aquaculture and hydrogen production



# Horizon 2020 - Until now 7 projects have been accepted and 3 are finishing between 2021- 2024.

 MUSICA: providing blue growth solution for islands (renewable energy, desalination, aquaculture,...)



#### GOAL

Increase **TRL from 5 to 7**, ensuring their demonstration in the real environment.



**Regional projects** such as **Dolphyn** or joint-industry projects like **PosHYdon**, both focusing on the challenges related to the offshore production of hydrogen as an energy vector.

**Emerging Sustainable Technologies** 



**Green Ammonia** and Smart Fertilizers



#### Tomorrow's green fertilizer production could be based on renewable Energie sources

The combination of the production of green ammonia form renewable electricity derived from wind, PV or hydro, while using carbon dioxide from conventional power plants, industry or through direct air capture. Nitric Acid Ammonium **Electrolysis**  $H_2$ synthesis nitrate synthesis  $NH_3$ HB\* Loop PV/ 000000 000000 CO<sub>2</sub> DAC\* Urea synthesis  $N_2$ ASU\*

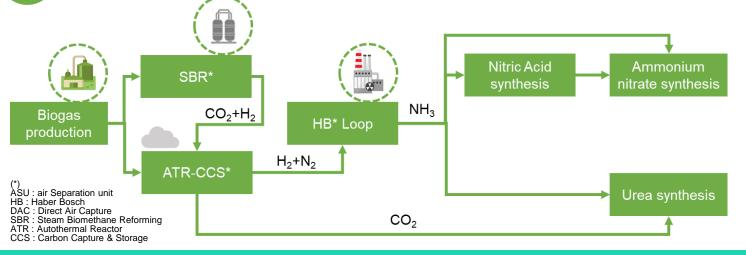


A practical and shortterm solution to produce sustainable nitrogen-based fertilizers is to integrate renewable feedstock in the

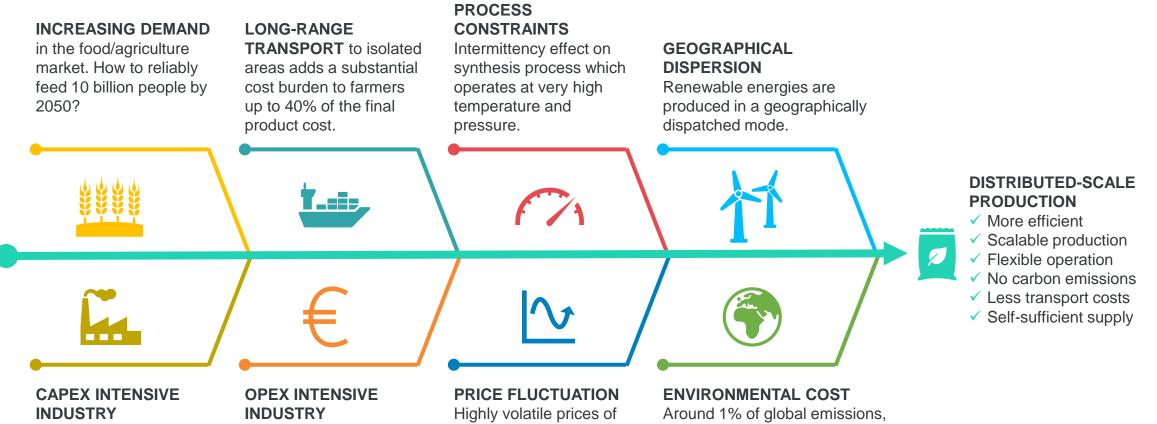
Besides, more compact and low elevation plants allow for lower construction and O&M costs.

conventional process.

The use of **bio-based feedstock** originating form gasification units which produces syngas, or through biomethane reforming coupled with carbon capture units.

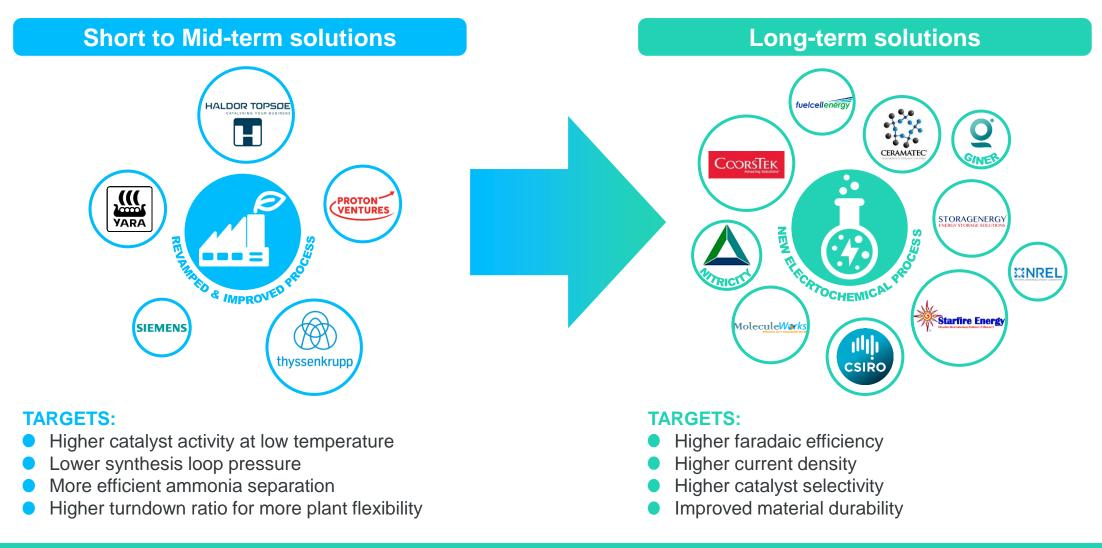


#### **Drivers of sustainable small-scale fertilizer production**



Fertilizer industry relies on CapEx heavy plants with large production capacities. The cost of natural gas accounts for at least 80% of the cost of ammonia and by extent, the cost of nitrogen-based fertilizers. Highly volatile prices of natural gas lead to increase in fertilizer imports and decrease of domestic production. Around 1% of global emissions, 100kg of nitrogen-based fertilizer is equivalent to the average annual emission of 72 million cars.

#### Green fertilizer production is an active sector of innovation





# Conclusions

Enero

In the

future

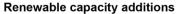
2050

Energy

Today



Selected indicators to reach net-zero emissions by 2050 through technology



800

600

400

200

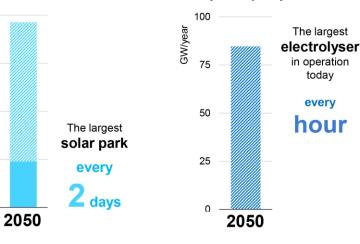
Λ

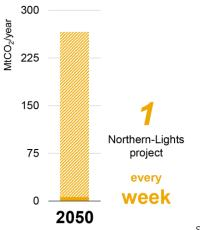
GW/year

2030

acity additions Electrolyser capacity additions

Additional CO<sub>2</sub> captured





Source [3]



# **Discussion / Questions**

Feel free to contact us @ jan.mertens@engie.com / elodie.lecadre@engie.com

# **Bibliography**

 Smalley R.E., 2005. Future Global Energy Prosperity: The Terawatt Challenge. MRS Bulletin, Vol. 30, 6, 412-417.

[2] Global Water Partnership GWP, 2019. The Nexus approach: an introduction. <<u>https://www.gwp.org/en/GWP-Mediterranean/WE-ACT/Programmes-per-theme/Water-Food-Energy-Nexus/the-nexus-approach-an-introduction/</u>

[3] IEA Energy Technology Perspectives, 2020.

[4] SUNRISE EU large scale research initiative vision of which ENGIE is a founding member

[5] Mertens J. et al., 2020. Why the Carbon-Neutral Energy Transition Will Imply the Use of Lots of Carbon. C – Journal of Carbon Research, 6(2):39.

[6] Mosaic Materials. Company presentation, 2020.

[7] ENGIE Research, 2020. Technology Position Paper on Carbon Capture.

[8] National Academy of Science

[9] Wilcox J., 2019. Direct Air Capture.

[10] Hydrostor - Goderich A-CAES Facility. <u>https://www.hydrostor.ca/goderich-a-caes-facility/</u>

[11] Fujihara T. et al., 1998. Development of Pump Turbine for Seawater Pumped-Storage Power Plant. Hitachi Review, Vol. 47, 5, 199-202. http://www.hitachi.com/rev/1998/revocl88/r4 108.pdf

[12] Concept of underground Adiabatic CAES developped by ENGIE <<u>http://www.smartgrids-cre.fr/index.php?p=stockage-gdf-suez</u>>

[13] Momen A., 2017. Novel Ground-Level Integrated Diverse Energy Storage (GLIDES) Coupled with Building Air Conditioning. Building Technologies Office Peer Review, US Deot of Energy.

<https://www.energy.gov/sites/prod/files/2017/04/f34/5\_32290\_Momen\_031417-1100.pdf>

[14] FLASC Storage - < https://www.offshoreenergystorage.com>/

[15] Vella P. et al, 2017. A Review of Offshore-based Compressed Air Energy Storage Options for Renewable Energy Technologies. *9th European Seminar OWEMES 2017*.

[16] Segula Technologies, 2020. The Remora underwater energy storage project takes a new step forward in its implementation.<u><https://www.segulatechnologies.com/en/news/theremora-underwater-energy-storage-project-takes-a-new-step-forward-in-itsimplementation/></u>

[17] PackGy - <https://www.packgy.com/>

[18] NuScale - < https://www.nuscalepower.com/>

[19] CEEBIOS

[20] Faisal M.M.A. and Chowdhury M. A. I., 2016. Bio inspired cyber security architecture for smart grid. 2016 International Conference on Innovations in Science, Engineering and Technology (ICISET), Dhaka, pp. 1-5.

[21] Pacific Northwest National Laboratory, 2011. DigitalAnts™: Ant-Based Cyber Defense. <<u>https://i4.pnnl.gov/news/digitalants.stm</u>>

[22] Wlodarczak, P., 2017. Cyber Immunity - A Bio-Inspired Cyber Defense System. Bioinformatics and Biomedical Engineering: 5th International Work-Conference, IWBB/O 2017, Granada, Spain, April 26–28, Proceedings, Part II (pp. 199-208).

[23] Company: Dark Trace https://www.darktrace.com/en/

[24] Musliner D.J. et al., 2011. FUZZBUSTER: Towards Adaptive Immunity from Cyber

Threats. Fifth IEEE Conference on Self-Adaptive and Self-Organizing Systems Workshops, Ann Arbor, MI, 2011, pp. 137-140.

[25] Vivekia A. V. and Kumaratharan N., 2017. Performance Analysis for IDBAS and LWSEA Cryptography Technique in Generic Bio-Inspired Cybersecurity in SIWC model for WSN. International Journal of Scientific Research in Computer Science, Engineering and Information Technology (IJSRCSEIT), vol. 2, Issue 3, pp. 87-95. <a href="http://iisrcseit.com/CSEIT1722401">http://iisrcseit.com/CSEIT1722401</a>>

[26] Bitam S. et al., 2016. Bio-inspired cybersecurity for wireless sensor networks. *IEEE Communications Magazine*, vol. 54, no. 6, pp. 68-74.

[27] Gómez Mármol F. and Martínez Pérez G., 2011. Providing trust in wireless sensor networks using a bio-inspired technique. *Telecommun. Syst.* 46, 2, 163–180.

[28] Ren H. et al., 2015. Methanol synthesis from CO2 hydrogenation over Cu/γ-Al2O3 catalysts modified by ZnO, ZrO2 and MgO. <u>Journal of Industrial and Engineering Chemistry, Vol. 28</u>, 261-267.

<https://www.sciencedirect.com/science/article/abs/pii/S1226086X15000738>

[29] Dueňas D. M. A. et al., 2020. High-temperature co-electrolysis for Power-to-X. Chem. Ing. Tech. 92 (1), 45.

[30] Park J E. et al., 2019. High Performance anion-exchange membrane water electrolysis. *Electrochimica Acta*, Vol. 295, 99-106. <https://www.sciencedirect.com/science/article/pii/S0013468618323831>

[31] Gafacom, 2019. Enzymes as biocatalysts. <https://www.gafacom.website/2019/09/enzymes-are-biocatalysts-their-classification.html>

[32] Papageorgopoulos D., 2019. Fuel Cell R&D Overview. Annual Merit Review and Peer evaluation Meeting. DoF.

[33] Chong L. et al, 2018. Ultralow-loading platinum-cobalt fuel cell catalysts derived from imidazolate frameworks. Science, Vol. 362, Issue 6420, pp. 1276-1281.

[34] Ojelade O.A. and Zaman S.F, 2020. A Review on Pd Based Catalysts for CO<sub>2</sub> Hydrogenation to Methanol: In-Depth Activity and DRIFTS Mechanistic Study. *Catal Surv Asia*, 24, 11–37. <<u>https://doi.org/10.1007/s10563-019-09287-</u>>>

[35] Colas Swalus et al., 2012. CO2 methanation on Rh/γ-Al2O3 catalyst at low temperature: "In situ" supply of hydrogen by Ni/activated carbon catalyst. Applied Catalysis B: Environmental, 125, 41-50. <<u>https://doi.org/10.1016/j.apcatb.2012.05.019></u>

[36] Sheldon R.A. and Brady D., 2018. The limits to biocatalysis: pushing the envelope. *Chemical Communications*, Issue 48.

[36] Schlager S. et al, 2017. Biocatalytic and Bioelectrocatalytic approaches for the reduction of carbon dioxide using enzymes. *Energy Technol.* 5, 1-11.

[37] Pikaar, I. et al., 2018. Carbon emission avoidance and capture by producing in-reactor microbial biomass based food, feed and slow release fertilizers Potentials and limitations. Science of The Total Environment 644, 1525–1530.

[38] Pikaar, I. et al., 2017. Microbes and the Next Nitrogen Revolution. Environ. Sci. Technol. 51, 7297–7303.

[39] TED presentation « A forgotten Space Age technology could change how we grow food » by Lisa Dyson at TED@BCG Paris

[40] National Human Genom Research Institute Sequencing costs data. Cost per human genome.

[41] Carlson, R., 2016. Estimating the biotech sector's contribution to the US economy. *Nat Biotechnol.*, 34, 247–255. [42] Senior, M., 2020. Europe's biotech renaissance. Nat Biotechnol., 38, 408–415.

[43] Osada M. et al., 2006. Catalytic Gasification of Wood Biomass in Subcritical and Supercritical Water, Combust. Sci. Technol., 178 537–552. <a href="https://doi.org/10.1080/00102200500290807">https://doi.org/10.1080/00102200500290807</a>>

[44] Elliott D.C., 2008. Catalytic hydrothermal gasification of biomass, *Biofuels Bioprod. Biorefining*, 2, 254–265. < <u>https://doi.org/10.1002/bbb.74</u>>

[45] Peng, G. and Juillard F., 2020. Gazéification hydrothermale catalytique : production sélective de biométhane. *Conference Bio360*, Nantes.

[46]: He C. et al., 2014. Hydrothermal gasification of sewage sludge and model compounds for renewable hydrogen production: A review. Renew. Sustain. Energy Rev. Vol. 39, 1127–1142. <a href="https://doi.org/10.1016/j.rser.2014.07.141">https://doi.org/10.1016/j.rser.2014.07.141</a>

[47] Elliott D.C. et al., 2004. Effects of trace contaminants on catalytic processing of biomass-derived feedstocks. Appl. Biochem. Biotechnol. Vol. 115, 807–825. <<u>https://doi.org/10.1385/ABAB:115:1-3:0807</u>>

[48] Kawasaki S.-I. et al., 2007. Flow characteristics of aqueous salt solutions for applications in supercritical water oxidation. J. Supercrit. Fluids. Vol. 42-2, 241–254. <u>https://doi.org/10.1016/j.supflu.2007.03.009</u>

[49] Zöhrer H. et al., 2014. Hydrothermal processing of fermentation residues in a continuous multistage rig – Operational challenges for liquefaction, salt separation, and catalytic gasification. Biomass Bioenergy. Vol. 65, 51–63. <a href="https://doi.org/10.1016/j.biombioe.2014.03.023">https://doi.org/10.1016/j.biombioe.2014.03.023</a>>

[50] Ro K.S. et al., 2007. Catalytic Wet Gasification of Municipal and Animal Wastes, Ind. Eng. Chem. Res., Vol. 46, 8839–8845. <<u>https://doi.org/10.1021/ie061403w</u>>

[51] Osada, M. et al., 2007. Reaction Pathway for Catalytic Gasification of Lignin in Presence of Sulfur in Supercritical Water. Energy Fuels. Vol. 21, 1854–1858. <<u>https://doi.org/10.1021/ef0701642</u>>

[52] Dreher M. *et al.*, 2013. Catalysis in supercritical water: Pathway of the methanation reaction and sulfur poisoning over a Ru/C catalyst during the reforming of biomolecules. *J. Catal.* Vol. 301, 38–45. <<u>https://doi.org/10.1016/j.jcat.2013.01.018</u>>

[53] Schirber M., 2008. How Floating 'Energy Islands' Could Power the Future. Livescience.com. <<u>https://www.livescience.com/3063-floating-energy-islands-power-future.html</u>>

[54] <u>Van Hertem</u> D., 2016. Drivers for the development of HVDC grids: For Offshore and Supergrid of the Future. In book: HVDC Grids.

<https://www.researchgate.net/publication/313144456>

[55] Dalton G. et al., 2019. Feasibility of investment in Blue Growth multiple-use of space and multi-use platform projects; results of a novel assessment approach and case studies. <u>Renewable and Sustainable Energy Reviews</u>, Vol. 107 - Pages 338-359

[56] Nassar W.M. et al., 2020. Assessment of Multi-Use Offshore Platforms: Structure Classification and Design Challenges. Sustainability, 12(5), 1860.

[57] DNVGL. Technology Outlook 2030. Multipurpose offshore platforms. <<u>https://www.dnvgl.com/to2030/technology/multipurpose-offshore-platforms.htmlik-.itext=Multipurpose%20offshore%20platforms%20may%20combine.different%20degrees%20and%20constellations2.></u>

[59] Leira B.J., 2017. Multi-purpose offshore platforms: past, present and future research and developments. OMAE2017, Trondheim, Norway. <a href="https://ntruopen.ntru.no/intruxmlui/bitstream/handle/112502495824/OMAE-2017-Multipurpose-platforms-February-26.pdf?sequence=18isAllowed=y>">https://ntruopen.ntru.no/intuxmlui/bitstream/handle/112502495824/OMAE-2017-Multipurpose-platforms-February-26.pdf?sequence=18isAllowed=y></a> [59] Madrid, U.P.d. D4.3 Complete Design Specification of 3 Reference TROPOS Systems; Tropos EU: Madrid, Spain, 2015.

[60] European Commission. Multi-use of the marine space, offshore and near-shore: pilot demonstrators. Funding & tender opportunities

<https://ec.europa.eu/info/funding-tenders/opportunities/portal/screen/opportunities/topicdetails/bg-05-2019>

[61] ENTSOE, 2018. The future of the EU grid and the role of AC and DC Technologies. DC –Hybrid grids Roundtable

<https://ec.europa.eu/energy/sites/ener/files/documents/3.schmitt\_entsoe\_dchybridgrids\_roundtable.pdf>

[62] ModernPowerSystems, 2020. Getting green hydrogen production into deep water: the Dolphyn project. <<u>https://www.modempowersystems.com/features/featuregetting-greenhydrogen-production-into-deep-water-the-dolphyn-project-7780776/></u>

[63] Neptune Energy, 2020. DEME adds windfarm expertise to PosHYdon hydrogen pilot. <<u>https://www.neptuneenergy.com/media/press-releases/year/2020/deme-adds-windfarmexpertise-neptunes-poshydon-hydrogen-pilot></u>

